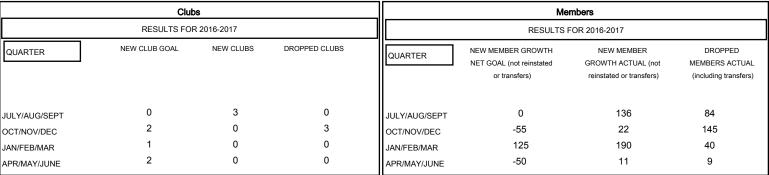


MONTHLY MEMBERSHIP PROGRESS REPORT

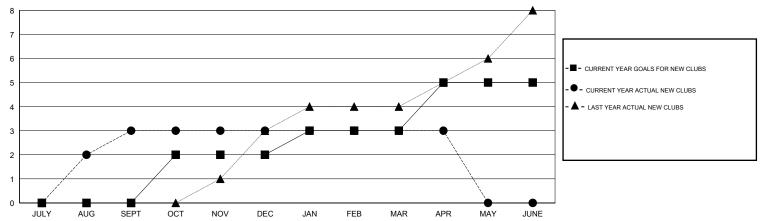
District 321 E

Results as of: 4/30/2017

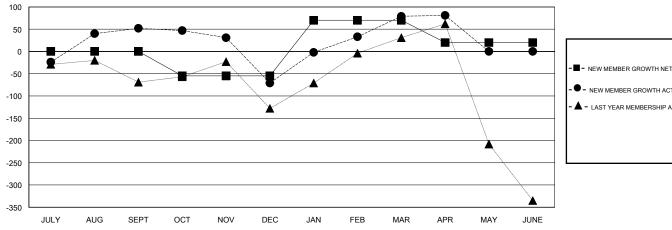




GOALS AND ACTUAL NEW CLUBS CUMULATIVE



GOALS AND ACTUAL MEMBERS CUMULATIVE



-■- NEW MEMBER GROWTH NET C	GOAL
- ● - NEW MEMBER GROWTH ACTU	JAL
- ▲ - LAST YEAR MEMBERSHIP AC	TUAL

DROPPED CLUBS: 3	
DROPPED MEMBERS	
DECEASED	4
CLUB CANCELLED	77
OTHER	197
TOTAL	278

49 CLUBS OF 77 ADDED 1 OR MORE	GENDER DIST	GENDER DISTRIBUTION	
NEW MEMBERS	MALE	1,814 (68.87%)	
	FEMALE	820 (31.13%)	
	TOTAL FAMILY LINIT	TOTAL FAMILY UNIT MEMBERS	

CLICK HERE FOR CUMULATIVE MEMBERSHIP DATA

1,428 786 FAMILY MEMBERS PAYING HALF DUES